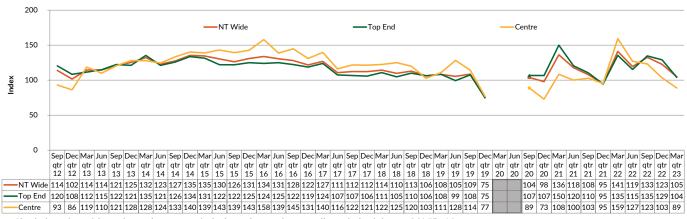


Tourism NT Industry Sentiment Poll March Quarter 2023

Industry Sentiment Poll: Business Outlook

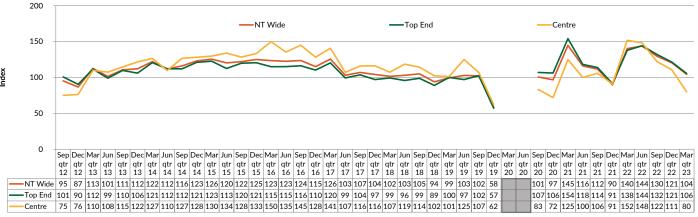
Question: What do you think the outlook for tourism will be like for the next 12 months for your own tourism business?



Note: Shaded section with no data relates to period where the sentiment poll was halted due to COVID-19.

Industry Sentiment Poll: Regional Outlook

Question: What do you think the outlook for tourism will be like for the next 12 months for your region?



Note: Shaded section with no data relates to period where the sentiment poll was halted due to COVID-19.

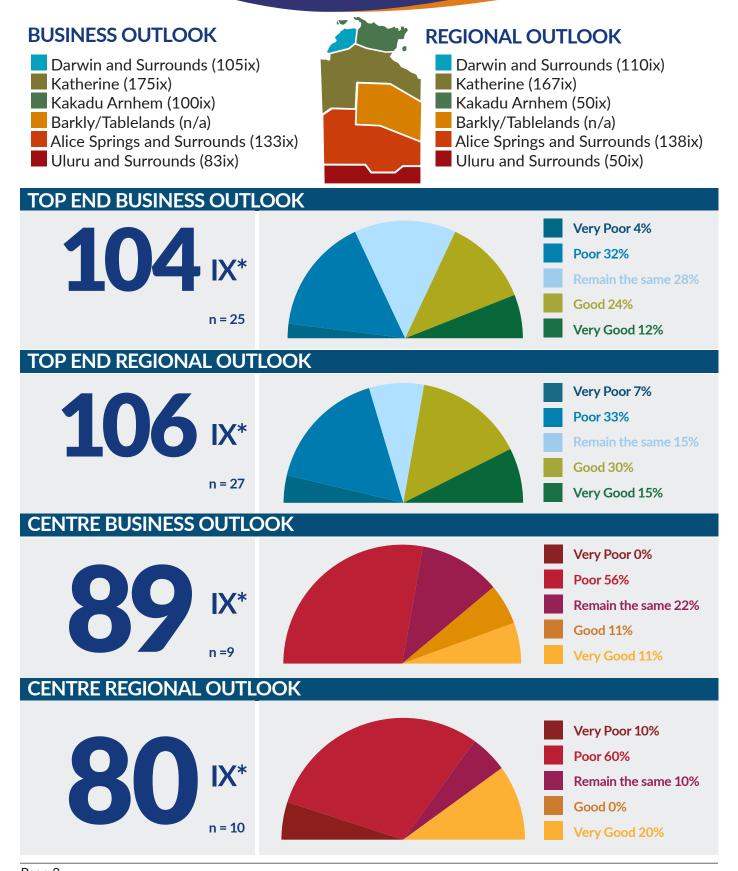
Overall operator sentiment for the Northern Territory (NT) for business and regional outlook is positive for the next 12 months. While operator sentiment across the Top End is looking positive, operator sentiment in Central Australia is negative. Operator sentiment for business and regional outlook was mixed across NT regions for the next 12 months.

Challenges noted by operators across all regions were crime and safety including the media coverage impacting visitor numbers, particularly into the Centre, as well as the shorter lead times for bookings and the slow recovery of international visitors. Other operator concerns in this quarter included access to the NT with operators citing reduced aviation connectivity into the Centre and reduced road access across the Top End related to seasonal flood events impacting their business performance.





Tourism NT Industry Sentiment Poll March Quarter 2023





Tourism NT Industry Sentiment Poll March Quarter 2023



Disclaimer: The Northern Territory of Australia exercised due care and skill to ensure that at the time of publication the information contained in this publication is true and correct. However, it is not intended to be relied on as professional advice or used for commercial purposes. The Territory gives no warranty or assurances as to the accuracy of the information contained in the publication and to the maximum extent permitted by law accepts no direct or indirect liability for reliance on its content.

Tourism Research Australia estimated that there were 1,499 employing tourism businesses across the Northern Territory in 2021-22. 35 operators participated in the Industry Sentiment Poll for the March quarter 2023. Results presented for the Top End region from the Industry Sentiment Poll are informed by a sample size of 27 tourism operators. Results presented for the Centre region from the Industry Sentiment Poll are informed by a sample size of 10 tourism operators. As such, these results are not representative of regional performance or a census of operator sentiment. Please also note operators can overlap between Top End and Centre regions. For more information, please contact the Research team on: research.tourismnt@nt.gov.au

*Using the Index measure: Each Index measure is derived by assigning a value of 0 to a 'large decrease' response, 50 to 'decrease', 100 to 'same', 150 to 'increase' and 200 to a 'large increase'. An average value of 100 across operators therefore indicates performance is "on par with the previous year".

Notes:

- a: Figures might not add up to 100% due to rounding.
- **b:** Respondents may be operating in multiple sectors, therefore the sum of sectors will not add up to total respondents.

