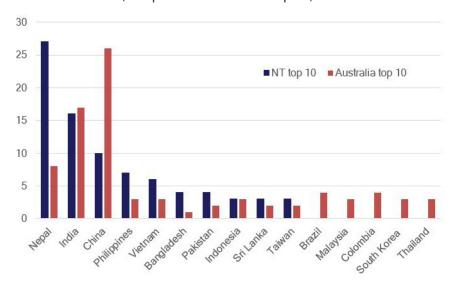
# International Student Data Snapshot

### November 2020

Territory's top 10 countries of origin as % of total enrolments, November 2020 (compared to Australia's top 10)



## 4699

international students enrolled in the Territory

### 878,269

international students enrolled in Australia

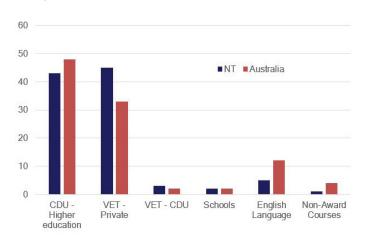
## \$145 million

in export revenue for the NT, an increase of 23% from 2018

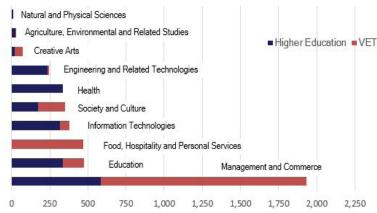
613 jobs supported in the NT in 2019, up 27% since 2018

\$40,969 annual expenditure per student in the NT

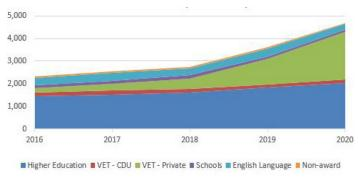
# International student enrolments by sector in %, November 2020



#### Broad fields of education, November 2020



#### Growth by sub sector in the Territory, 2016-2020



% growth in enrolments 2016-2020, Territory and Australia, November 2020

